



Current Classification Program

28 DESCRIPTIVE TRAITS (ALL DAIRY BREEDS)

Evaluated on **1 to 9** linear scale 8 traits assessed by actual measurement

15 DEFECTIVE CHARACTERISTICS

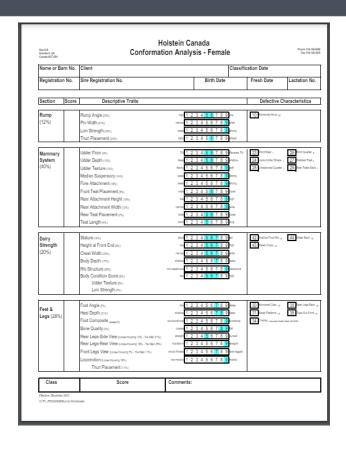
Ticked as being "present" or "severe" Defects have varying point deductions

4 SCORECARD CATEGORIES

Computer-calculated scores (Descriptive traits minus Defective Characteristics & adjusted to be independent of age, stage of lactation and udder fullness)

OVERALL FINAL SCORE

Computer-calculated score





Recent Changes – Feet & Legs (Free Stall)

Free Stall Barns - Females Holsteins				
Overall Weight	Traits	Weights Before	Weights in Feet & Legs Now	
28	FA	9	7	
	HDP	22	21	
	BQ	5	4	
	RLSV	19	14	
	RLRV	31	18	
	FLV	0	7	
	LOC	0	18	
	TP	14	11	
	Total	100	100	

Free Stall Barns - Males Holsteins				
Overall Weight	Traits	Weights Before	Weights in Feet & Legs Now	
	FA	25	24	
28	HDP	22	22	
	BQ	10	5	
	RLSV	17	14	
	RLRV	26	16	
	FLV	0	5	
	LOC	0	14	
	Total	100	100	



Recent Changes – Feet & Legs (Tie Stall)

Tie Stall Barns - Females Holsteins				
Overall Weight	Traits	Weights Before	Weights in Feet & Legs Now	
	FA	9	7	
28	HDP	22	21	
	BQ	5	4	
	RLSV	19	21	
	RLRV	31	25	
	FLV	0	11	
	LOC	0	0	
	TP	14	11	
	Total	100	100	

Tie Stall Barns - Males Holsteins				
Overall Weight	Traits	Weights Before	Weights in Feet & Legs Now	
	FA	25	24	
28	HDP	22	22	
	BQ	10	8	
	RLSV	17	16	
	RLRV	26	24	
	FLV	0	6	
	LOC	0	0	
	Total	100	100	




Calculation for Locomotion in Tie Stall (currently classified as a research trait)

Locomotion Regression Equation for Holsteins in Tie Stall Barns			
Parameter	Regression Term		
Lactation No. (1,2,3+)	Linear		
Foot Angle	Linear		
FOOT Aligie	Quadratic		
Heel Depth	Linear		
neer beptii	Quadratic		
Bone Quality	Linear		
Poar Logs Sido Viou	Linear		
Rear Legs Side View	Quadratic		
Rear Legs Rear View	Linear		
Thurl Placement	Linear		
THUIT FIACEITIETIL	Quadratic		
Rear Attachment Width	Linear		



Other Changes 2022

Harsher discrimination on codes 1, 2, 3, 8 & 9 for Udder Depth
 -also adjustments on measurement conversions




- Harsher discrimination on codes 1, 2 & 3 for Stature on all lactations
 - also adjustments on measurement conversions for codes 1 5 in 1st lactation animals
- Adjustments to measurement conversions on Rump Angle for codes 3, 4 & 7 in 1st lactation animals
 - -removed the adjustment process for age at calving, stage of lactation & udder fullness for Rump Angle measurements to linear scores



Other Changes 2023

- Harsher discrimination on codes 7, 8 & 9 for Udder Floor
- 2 point deduction from Mammary System when an animal receives a linear score of 9 for Rear Teat Placement (All Lactations)
- Removed the following defects from the scorecard:
- Changed lactation 3+ BCS 1 5 scale to be the same as lactation 2
- Changed the name Dairy Capacity to Rib Structure



Advanced Tailhead Recessed Tailhead High Tailhead Short Fore Front Teats Back Boggy Hocks Lacks Bone Not Well Sprung Lacks Balance

Undesirable Head



Thank You

